

DECONTAMINATION SOLUTIONS FROM ORTNER

YOUR SAFETY IN QUALIFIED HANDS.

Complete. Diverse. Clean.











WELCOME THE "DECON TEAM"!

The world is changing – and we are changing with it.

For over 30 years, Ortner has been continuously developing clean room technology through permanent research and development activities.

Because microorganisms don't rest, Ortner doesn't either: viruses, bacteria, and spores adapt constantly. This is why we are constantly developing our technologies and processes further to be able to answer new questions with innovative answers.

CHANGE WITH KNOWLEDGE

Our answers are state-of-the-art technologies. We pay particular attention to broad applicability so that the entire industry can derive the greatest benefit possible from our technologies.

The focus lies on cooperation in the field of research and knowledge transfer. Together with our strong network of research partners, we develop innovative topics – and we are happy to pass on the newly acquired knowledge for the benefit of all. Because our technologies are not a well-kept secret, but help to overcome challenges in society.

FOCUS ON SAFETY

We handle your specialized and sometimes even critical projects, which require extensive expertise and many years of experience. The goal of mastering these constantly new tasks drives us forward in our commitment to research and innovation. This enables us to constantly acquire new knowledge and consolidate the experience we have gained.

This brochure shows the complexity and interrelationships of decontamination. The focus is always on safety for persons and the environment. Different technologies offer different approaches to solutions – but they must not be forgotten: The human being is the most important decision-maker in the field of clean room technology.

JOSEF ORTNER CEO Ortner Group

IMPRINT

Ortner Reinraumtechnik GmbH Uferweg 7, 9500 Villach, Austria

Telephone +43 (0) 4242 311 660-0 Fax +43 (0) 4242 311 660-4

E-Mail reinraum@ortner-group.at

Internet: www.ortner-group.at

OVERVIEW.

04	THE CHALLENGE: DECONTAMINATION		
06	THE BIG PICTURE AT A GLANCE		
08	ORTNER'S EXPERTISE		
10	ORTNER'S DECONTAMINATION SERVICES		
14	OUR CORE TECHNOLOGY: THE H ₂ O ₂ DECONTAMINATION		
16	THE CYCLE ACCURATELY CALCULATED		
18	PRACTICAL - THE PROCESS OF H ₂ O ₂ DECONTAMINATION		
20	CHALLENGES OF H ₂ O ₂ DECONTAMINATION		
24	DECONTAMINATION: APPLICATIONS		
26	PRODUCTS/GAS GENERATORS		
28	PRODUCTS/NOZZLE SYSTEMS		
30	PRODUCTS/ACCESSORY EQUIPMENT		
32	PRODUCTS/CUSTOMIZED REQUIREMENTS		
34	INDIVIDUAL SOLUTIONS		
38	GENERAL KNOWLEDGE		
40	CH2O DECONTAMINATION		

FREQUENTLY ASKED QUESTIONS



THE CHALLENGE

The Decontamination.

AREAS OF APPLICATION



Focus on your safety

Decontamination ensures that harmful microorganisms – whether bacteria, viruses, or spores - are eliminated.

This removal of hazardous contaminants is a decisive task in clean room technology, and the areas of application for this process for the elimination of microorganisms are numerous: From the pharmaceutical industry to research facilities, safety laboratories, and healthcare. The primary goal is always to prevent hazards to human health and the environment. Numerous technologies are used to achieve this goal. To make optimal use of this diversity, reliable specialist knowledge is required.

THE SOLUTION: **Ortner Technology** & Expertise

A variety of solutions:

Ortner Reinraumtechnik GmbH has been on the market for over 30 years and offers a wide range of chemical and physical decontamination and

Hydrogen peroxide, formaldehyde, photodynamics, UV-C radiation, chlorine dioxide, ethylene oxide, alcohols, and much more.

The advantage:

Ortner offers complete solutions for a wide range of decontamination challenges - whether they are individual objects, rooms, or entire buildings.

Equipped with the latest technology and many years of expertise, the Ortner team designs tailor-made solutions and accompanies the process from start to finish. This ensures high security and simultaneously saves both time and resources.



GAS GENERATORS

ISU

gas generator

THE VERSATILITY:

Ortner products and services



Genny Hydrogen peroxide

Formaldehyde gas generator

High-turbulence nozzle systems

ISU Dispense

Mobile H₂O₂ catalyst

ISU Stationary







Safety laboratories



Research and animal husbandry



 Healthcare and hospitals

ortner

Safe and environmentally friendly: H₂O₂ decontamination

The Ortner Principle: Every technology has its own legitimacy, because no technology can do everything. Which decontamination and sterilization process is used depends on the specific application. The emphasis is therefore put on H₂O₂ decontamination – disinfection by hydrogen peroxide in evaporated form. This technology scores in two decisive criteria when comparing methods: **The easy applicability** for the users, as well as its environmental friendliness.



ROOM DECONTAMINATION SERVICES



CUSTOMIZED REQUIREMENTS

THE BIG PICTURE Overview.

"Research as the foundation"

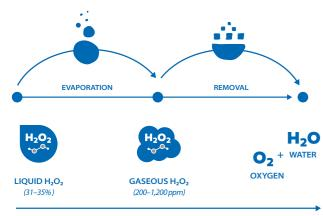
The complexity of decontamination: to understand and control the entirety of the H_2O_2 decontamination process, a broad spectrum of knowledge is required. In-depth knowledge of physics and chemistry is just as important as extensive microbiological expertise. An expertise which requires intensive research activities and a constant drive for innovation.

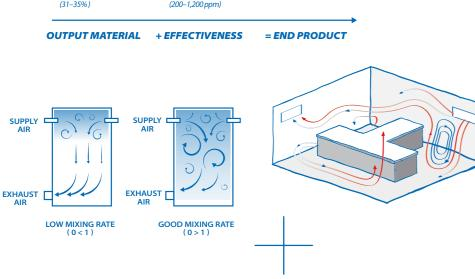
For decades we have been involved in the entire process of decontamination technology on a scientific basis. The many years of research work with renowned institutions in science and research are proving successful. Through the detailed analysis in the field of gaseous decontamination, personal safety and process validation, Ortner is able to design the entire decontamination process and put it into practice: the engineering of the fluid mechanics, proper gas generation, the best distribution systems, and the most efficient cycle development.

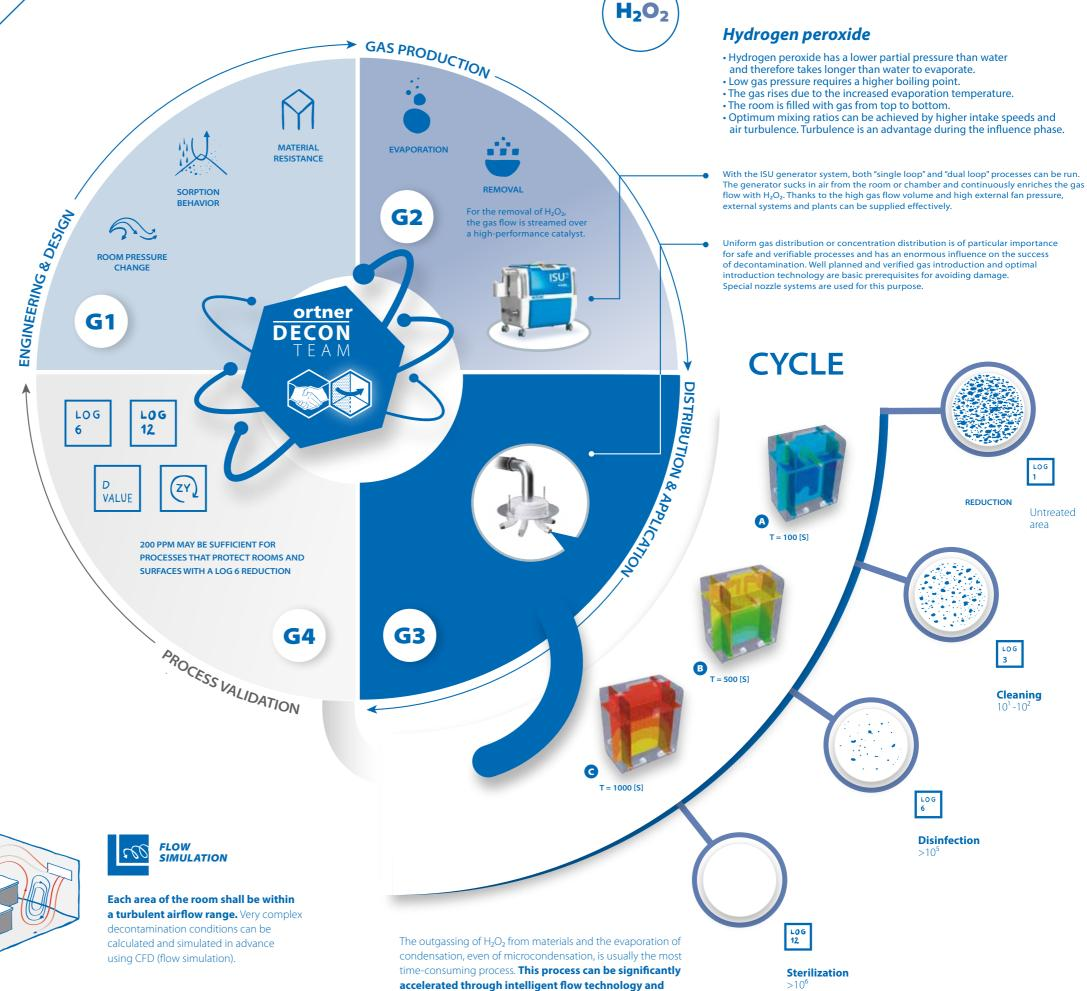
The most important research partners are:

- Graz University of Technology, Institute for Environmental Biotechnology
- Research Center Pharmaceutical Engineering GmbH Graz, Institute of Process and Particle Technology
- Carinthian Tech Research AG
- Silicon Austria Labs (SAL)

THE H₂O₂ DECONTAMINATION PROCESS







temperature increase.

Ortner's expertise is based on three key factors that make us the central point of contact for all decontamination challenges.

ADVANTAGE OF KNOWLEDGE

The company's in-depth knowledge of H_2O_2 and CH_2O procedures ensures that we carry out decontamination processes safely, quickly, and professionally. It is crucial for our decontamination team always to keep an eye on **"THE BIG PICTURE"** to be able to deliver the best results.

Lateral thinking is the decisive key to success: Thus, we incorporate the knowledge of numerous special fields and research results and integrate them into our work. We have developed modern, state-of-the-art decontamination technologies from this.



2

FULL SERVICE PARTNER

As a full-service provider, we take on all the tasks that arise during a decontamination project – including project planning, cycle development, decontamination, validation, and documentation. **You receive all the necessary services from a single source.**





3



EXPERT STATUS

Successfully solving special and unusual challenges is our strength. Many years of experience, pioneering work in the field of decontamination, and extensive knowledge make us specialists.

No matter what challenge you face: Ortner seeks out and discovers an agreeable solution. This is due to the company's approach and way of thinking, the spirit of research, and the cooperation with scientists from different fields.



DECONTAMINATION SERVICES

from Ortner.

To enable you to fully benefit from our decontamination solutions and products, we offer a range of services.

DECONTAMINATION SERVICES



ORTNER SERVICES

Decontamination services

1. Engineering Support



Decontamination concept:

We support external companies in a wide range of issues relating to room decontamination. For example, we design decontamination concepts for companies that develop laboratories. We also assist operators of safety laboratories with the preparation of decontamination concepts. These services are offered regardless of whether the actual decontamination is carried out by Ortner or not.



System optimization/Upgrades:

We offer support in updating your systems to the latest state-of-the-art. The goal is to make decontamination processes safer, faster, and more efficient by optimizing existing systems. For systems that have been in operation for several years, this can be done by updating the sensors or installing new fans or doors. This service is not only offered for Ortner products, but also for third-party products.

Test decontamination/ Material resistance:

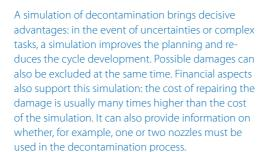
A single test decontamination of a room can be useful in different cases. This applies in particular to areas that have not yet been decontaminated.

Material compatibility tests show whether and to what extent materials are H_2O_2 -resistant. Ortner tests the material resistance of products and materials on behalf of manufacturers and customers.

Leakage test:

It is particularly important to check the air-tightness of a room before putting it into operation. A test is mandatory, especially for safety laboratories that operate under negative pressure and must demonstrate a high level of air-tightness. Test decontamination provides information as to whether the room to be gassed is completely sealed. If the meters indicate that gas is leaking, the leak is repaired and the room retested.

Flow and gas concentration simulations:



A flow simulation can be carried out on a PC: the geometry and properties of the room are programmed accordingly and the decontamination is then simulated. This ensures that the gas reaches every corner of the room. Alternatively, non-toxic fluid vapor can be emitted directly into the room, and the video recordings can be used to analyze whether all points in the room can be reached evenly during decontamination.

Consulting:



Our tasks also include assessments, expert opinions, and on-site consulting. On request, we prepare analyses of required technologies for planners, laboratories, and other parties, or prepare expert opinions on clean-room requirements for rooms, systems, and processes. All information, expert opinions, and assessments are carried out by our decontamination experts.

2. Cycle Development and Cycle Validation



Ortner provides various additional services as part of the cycle development and validation process:

- TEMPERATURE MEASUREMENT
- H₂O₂ CONCENTRATION MEASUREMENT
- HUMIDITY MEASUREMENT

Mobile devices are used to measure whether a constant temperature, humidity, or H_2O_2 concentration exists everywhere in the room or system. Ortner has a measuring system that can check all three values simultaneously. In this way, possible critical points in the room can be identified quickly.

3. Room Decontamination



Room decontamination

Our qualified DECON team ensures that decontamination requirements – from the smallest room to the machine and to large buildings – are fully met. Equipped with state-of-the-art technology and many years of expertise, the DECON team ensures fast and efficient decontamination in the shortest possible time.

Contract decontamination

If you need decontamination only once or rarely, and if decontamination can be scheduled, contract decontamination is recommended. You do not need to have any equipment at your disposal for this type of operation. The Ortner team provides the necessary equipment and manpower, regardless of whether it is for the decontamination of a room or a facility.

4. Microbiology Support



Ortner carries out the necessary measures and evaluations itself – from incubation in the incubator to the determination of biological contamination. At the same time, we work very closely with certified laboratories to provide you with comprehensive security.

5. Training



The handling of $\rm H_2O_2$ and other chemicals requires an exact knowledge transfer. To be able to carry out decontamination properly and safely, you or your employees will be extensively trained on the system. In addition to this system training, Ortner offers general decontamination training, if required.

6. Generator Rental



Ortner's modern mobile H_2O_2 generator systems can be rented if required. The powerful gas generators have nozzles on top, allowing even rooms without integrated connections to be decontaminated. Rental is possible only after extensive training.

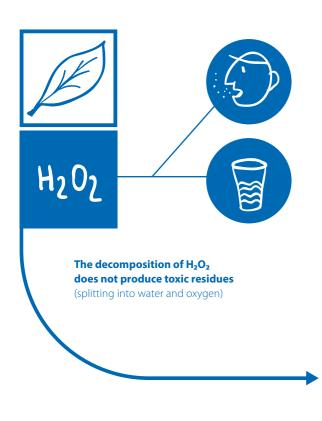
7. Maintenance of Installations



The maintenance of the gas generators and systems is relatively simple and uncomplicated. Ortner's service team carries out these activities within the framework of maintenance contracts, or on request. The ISU generator should be serviced and calibrated once a year and the $\rm H_2O_2$ sensors recalibrated every six months.

OUR CORE TECHNOLOGY:

The H₂O₂ decontamination



Safe & environmentally friendly

Whenever possible, Ortner relies on the innovative H₂O₂ decontamination method: a modern and viable method for almost all applications.





(laboratories intensive care units, pharmacies, homes, animal husbandry...)

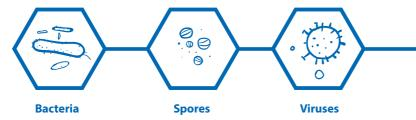


installations, devices

(locks, chambers, safety workbenches, bottling machines, sewage systems, containers, freeze dryers, autoclaves...)



Air conditioning and ventilation systems, exhaust air/supply air filters, fans



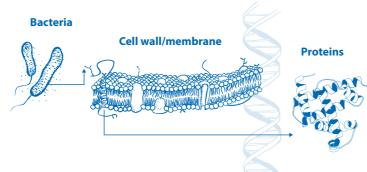
Working principle:

The biocidal effect of hydrogen peroxide results from its high oxidation capacity and, due to the formation of free radicals, leads to rapid efficacy against most microorganisms.

H₂O₂ attacks in different ways, e.g. on the bacterial cell, the cell wall, or the cytoplasm, as well as the DNA/RNA. In the process, envelope proteins of the microorganism are altered and thus denatured. Denaturation leads to impaired metabolic ability and ultimately to the death of the microorganism.

This procedure demonstrates extensive effectiveness against bacteria, fungi, viruses, and spores. Hydrogen peroxide is a strong oxidizing agent

 $E0 = +1.78 [V] H_2 O_2 / H_2 O_2$









LOG

LOG 6 means: Of 1,000,000 microorganisms, only a maximum of 1 microorganism remains alive after decontamination.















reduces security risks

Sensitive products can be treated (e.g.

Short decontamina tion time < 15 min.

Accepted by many

ARGUMENTS FOR H₂O₂ DECONTAMINATION:

Manual spray disinfectants and conventional decontamination methods are increasingly being replaced by the hydrogen peroxide decontamination method.

THE REASONS:

SAFE & EFFECTIVE

- Effective alternative to formaldehyde, peracetic acid
- · High biological efficacy (up to LOG6 reduction)
- Environmentally friendly (decomposes to oxygen and water)
- Low material stress
- · Most materials are resistant or at least conditionally resistant to H₂O₂

FAST & EVALUABLE

- Short D-values, short degassing times
- · Validated process reduces security risks
- · Approved by RKI, FDA, MCA, and others

WIDE RANGE OF APPLICATIONS

- In isolators, material locks, etc., also for
- temperature-sensitive devices and materials
- · Highly effective room decontamination even of rooms that are part of larger clean room areas
- Most electronic devices can be decontaminated



















Viruses with Lipid Envelope

Gram-Positive Bacteria Large Viruses Without Envelope

Viruses Without Lipid Envelope Gram-Negative Vegetative

Bacteria

Bacillus anthracis

Bacterial Spores

H₂O₂ RESISTANCE

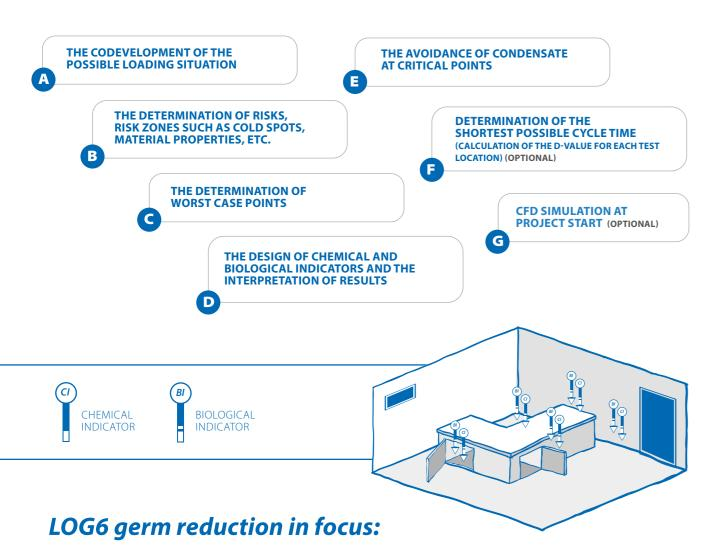
CYCLE DEVELOPMENT:

Calculated precisely.

Cycle development is at the heart of any decontamination process and critical to its success. It is a statistical method to adjust the decontamination process ideally to the environmental conditions and the respective room condition.



Professional cycle development encompasses:



In the case of $\rm H_2O_2$ decontamination, a reduction of LOG6 is achieved during cycle development. Proof of successful decontamination is provided by the biological indicators used in cycle development. (The highly resistant bacterial spores of Geobacillus

stearothermophilus are used as a control element). By calculating the D-value (= decimal reduction time) it can then be extended to a theoretical reduction of LOG12.





L0G 12

A cycle development is divided into four phases:

PREPARATION

To avoid condensation, the air in the room is pre-dried.

- Removal of moisture to a certain degree
- · Heating of the evaporator to the desired temperature
- · Heating piping system
- KPI = low relative humidity

CONDITIONING

The H_2O_2 solution is evaporated and introduced into the room via the gas nozzles or gas supply lines.

- Build-up of the H₂O₂ concentration near the dew point
- To avoid condensation at all points
- KPI = highest H₂O₂ concentration within the shortest possible time

AERATION

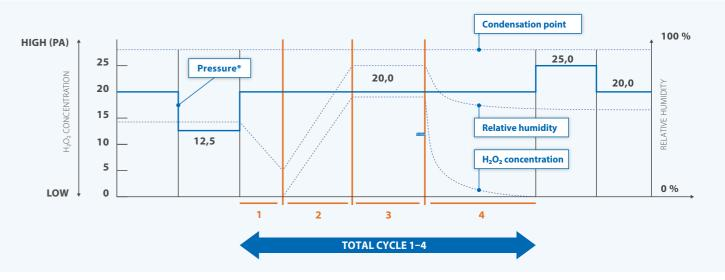
The H_2O_2 gas is decomposed into water and oxygen by a catalyst in an environmentally friendly and residue-free way.

- Safe removal of H₂O₂
- High turbulent air flow
- KPI = threshold limit value of ≤ 0.5 ppm

DECONTAMINATION

The H_2O_2 concentration is maintained at a desired concentration level and the gas is evenly distributed throughout the room by fans.

- Determination of the exposure time until the LOG6 reduction is reached
- · Maintaining concentration with no further increase
- KPI = LOG6 decontamination at all locations



Cycle optimization:

The success of decontamination depends, among other things, on air humidity, H_2O_2 concentration, gas exposure time, and temperature. Several measurements are carried out to determine the cycle times.

BIO-INDICATORS CHEMICAL-INDICATORS GAS CONCENTRATION AIR HUMIDITY TEMPERATURE CURVES

Cycle validation:

Cycle validation occurs after successful cycle development. Triple decontamination (fumigation) using bio-indicators will, at best, produce similar results. Ortner uses certified biological indicators to validate the H_2O_2 decontamination process: they contain a magenta-colored indicator ink that reacts to hydrogen peroxide vapor.

Logging:

Each completed decontamination cycle is logged in the ISU system. The decontamination protocol serves as proof of the successful execution of the decontamination process and contains all relevant cycle data. Audit trail files can also be generated. These document every change to the system parameters.



My professional motto: There's always a way! What connects me to Ortner is above all my curiosity and thirst for research: again and again we are confronted with

seriously since the beginning of my many years at Ortner.



ROLAND KOLLER ORTNER DECON-TEAM

PRACTICAL EXPERIENCE

Procedure for H₂O₂ decontamination

EVERYTHING A DECONTAMINATION EXPERT HAS TO MASTER...



IMPLEMENTATION/ **CYCLE DEVELOPMENT**



3. START OF THE CYCLE

a) Preparation

b) Conditioning

c) Decontamination d) Aeration

4. CYCLE MONITORING

The important parameters influencing the success of decontamination are measured and controlled during the cycle.

> PRELIMINARY A **PLANNING**

> > **DEMONSTRABLE**

- H₂O₂ concentration
- Temperature
- Humidity

5. RELEASE MEASUREMENT

The H_2O_2 concentration must be **<0.5–1 ppm** before the room can be re-entered or material brought in.

6. EVALUATION OF THE EFFECTIVENESS OF THE CYCLE

- a) Chemical and biological indicators will be evaluated. **b)** Biological indicators are incubated at 55 °C for seven days.

7. CYCLE OPTIMIZATION

A cycle is optimized based on the evaluation of biological indicators, gas concentration, air humidity, and temperature curves.

B IMPLEMENTATION

8. REPRODUCIBILITY OF THE CYCLE

Can be checked on the basis of the measurement.

9. ROOM RELEASE

• Visual documentation of the execution of the cycle

Finally, a full report is drawn up or the positive results confirmed.

• Raw data of measurement results

positions shows the effectiveness of the procedure.

BIO & CHEMICAL INDICATORS

RESULTS/ **EVIDENCE**

• Results of performed cycle data and their graphic representations

Proof of successful decontamination is provided by the bio-indicators used in cycle


development. The elimination by LOG6 levels of the bio-indicators used at all designated

- Documentation of room conditions and room plan with measuring points
- Outline with the locations of all devices and sensors
- Certificates for all consumables

10. DOCUMENTATION

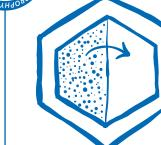
The report shall contain, among others:

• Meter results of bio-indicators











CHEMICAL INDICATORS







RELIMINARY PLANNING

1. SITE EVALUATION

- Which microorganisms or toxic substances are (possibly) present?
- What is the infrastructural situation? • What is or could be contaminated?
- Are there any special requirements or needs? What factors are involved in the project?
- Are there any legal requirements?
- What does the desired timeframe look like?





air exchange with the outside.

may form on cold surfaces.

2. ROOM PREPARATION

or seal the supply air and exhaust air outlets.

• Switch off the ventilation of the room to be decontaminated

• Close or cover the doors and all other openings. There can be no

• Avoid large temperature differences on surfaces. Condensation

• Remove absorbent materials from the rooms. These can absorb

larger quantities of H₂O₂, which leads to a longer degassing

indicators results from the structural conditions of the room and its equipment. Critical points result from the investigations of the relative humidity and temperature distribution and gas concentration measurement.

• Cover the door with masking before starting the cycle.











TEMPERATURE MEASUREMENT



H₂O₂ CONCENTRATION MEASUREMENT



CHALLENGES OF

H₂O₂ decontamination

H₂O₂ decontamination is establishing itself as a "clean alternative" in the clean room technology sector. But even this innovative technology has challenges to master – the largest are always the rooms to be decontaminated themselves. Ortner offers them the best possible service with its well-founded expertise.

Sorption characteristics:

The significance of the materials

DESORPTION CONSTANT (mmol/m² x h)

Once H_2O_2 gas is inseparably connected to the humidity, unavoidable adsorption and desorption of materials that absorb moisture is created. It is crucial to know the sorption behavior of different materials precisely. Only in this way the H_2O_2 technology can be used safely and successfully. Materials in the room to be decontaminated must therefore be precisely taken into account in the decontamination planning and in the cycle development.

The challenge

Many materials absorb moisture quickly but release it again much more slowly. This can be especially important for the cycle duration.

Avoiding damage

High air volumes or gas flow volumes during introduction reduce the risk enormously. Short cycle times and possibly lower $\rm H_2O_2$ concentrations can reduce the risk to a minimum.

SORPTION CHARACTERISTICS Absorption capacity (mmol/m²) **PVC HOSE** BARIT FLOOR PLATE (DW11-57Z) PLATE COATING SHEET METAL COATING **KERACIN EP 122** {HAFTUNG BRILLUX LF3720} PVC - STABILO ECO **PVC-SOMAPLAN 500** PVC-TUBE D32 PVC - SOMAPLAN 650 PVC - STABILO NEW PMMA {2K - ACRYLIC GLASS 3470 BRILLUX} ALUMINUM POWDER COATING **OCTANORM** ALU - COATED STAINLESS STEEL ALU - ANODIZED PPS - PIPE D50

Condensate avoidance as the top priority

Due to the different partial pressure between H_2O_2 and water, the evaporation behavior and the condensation behavior differ considerably. Frequently, there is an increase and change in the H_2O_2 concentration in the condensate. Condensate concentrates during the process and can lead to surface damage.

Condensation: H_2O_2 condenses only when the surface temperature falls below the dew point. Essentially there are only three ways of avoiding condensate:

THERMODYNAMICS {35% LOTION} EVAPORATION / DISPERSION 5% 40% 25% 35%

CONDENSATION

1. Avoiding cold surfaces

This can be done by heating the system.

2. High air flow and turbulences

Applying turbulent flow to risk zones in a room is an effective solution to avoid condensation formation. High air volumes and high flow velocities in air ducts counteract the formation of condensate.

3. Lowering the relative humidity

By evaporating H₂O₂, even if the total amounts are relatively small, the humidity is increased. Lowering the relative humidity during evaporation can be done by dehumidifying the raw air or by mixing the hot vapor air with adequate amounts of room air.

The decontamination cycle is decisive for avoiding condensation. Special flow techniques can be used to prevent or effectively remove condensation.

The generator used, on the other hand, has no effect on condensate formation: whether the condensate is precipitated or not is a physical result and is generator-independent.



H₂O₂ decontamination

DRY VERSUS WET— IT'S ALL ABOUT PHYSICS

Wet or dry processes depend exclusively on the cycle development and physical conditions in the room or chamber.

DRY PROCESSES

Dry processes depend primarily on humidity, temperature and pressure. Particular attention is required in the design and cycle development for possible cold bridges (surface temperatures of materials).

Dry processes can be carried out more gently and at the same time with a higher gas concentration, which reduces cycle times.

Dehumidification of the air at good climatic conditions (rH approx. 50%) is not absolutely required. Dehumidification is advisable or necessary if:

A) VERY SHORT PROCESS TIMES ARE DESIRED B) HIGH CONCENTRATIONS ARE REQUIRED C) THE RELATIVE HUMIDITY IN THE ROOM OR CHAMBER IS HIGH (e.g. > 60 % rH)

The process of dehumidification of the air normally has only limited benefit for the decontamination cycle, except in the case of special requirements.



WET PROCESSES

Wet processes may be disruptive or irrelevant, intentionally or unintentionally.

 $\rm H_2O_2$ condensate is corrosive and difficult to break down. The breakdown process can be accelerated by increasing the air volume or temperature or by lowering the humidity. Condensate precipitation can be avoided or reduced through strong air movements (turbulent flow).

* (= decimal reduction time, destruction value)

D-VALUE*

The D-value is the time that is required to complete the process under precisely defined conditions, e.g. at a certain temperature, to reduce the initial concentration of a certain population of microorganisms by a power of ten, i.e. by 90%.

This time depends strongly on the type or strain of the microorganism, the temperature and other conditions – especially water activity, pH and ionic strength. That means, each microorganism has its own D-value.

For H_2O_2 decontamination, bio-indicators with Bacillus stearothermophilus as a highly resistant test germ are usually used.







Determining the D-value

This is used to determine the "decontamination value", i.e. the time period during which a biological indicator is inactivated in a quantitative region according to a series of experimental data. "Limited

Holcomb-Spearman-Karber Method."

This method is used to determine in advance the theoretical mean time in which a biological indicator in a quantitative region is inactivated or not, i.e. shows positive or negative growth. To carry out this procedure, an impact time must be evaluated in advance. This is subdivided into several equal time periods and all three time periods of the survival curve must be covered:

- the survival time (all survive)
- the survival kill window (mixed)
- as well as the kill time (all die off)
 of the biological indicator

We use this scientific method to:

- verify the bio-indicators used
- to determine the D-value for each test location of a load

This is a type of incoming goods inspection by BI and is compared with the D-value of the vendor. Th biggest advantage is a reliable determination of the shortest possible cycle time.

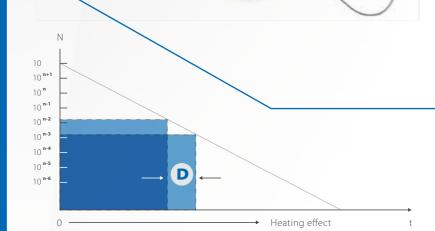


Fig: Survival curve incl. table with D-values

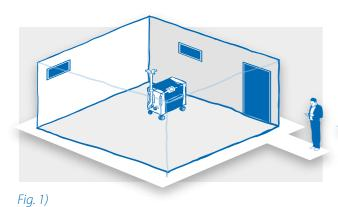
Germ	Temperature	Time {D-Value}
Staphylococcus aureus	80 °C	2 sec.
Bacillus stearothermophilus	121.1 ℃	4–5 min.
Mesophilic Spore Formers (Endospores)	130 ℃	1 min.
Spores of Geobacillus stearothermophilus	121 ℃	1.5–2.5 min.
Spores of Geobacillus stearothermophilus	115 ℃	approx. 18 min.
Listeria monocytogenes	71.7 ℃	3.3 sec.

DECONTAMINATION

Use Cases

ROOM DECONTAMINATION





119.17

ISU Mobile with surface-mounted nozzle in the room

Process control from outside via tablet

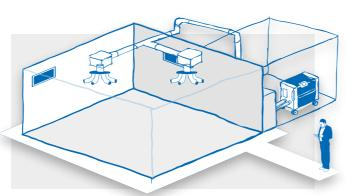


Fig. 2)

ISU Mobile

(in the technical area)

Room decontamination via the gassing nozzle Compact or Light

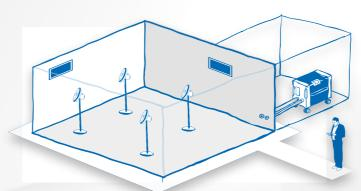


Fig. 3)

ISU Mobile

(in the technical area)

Room decontamination via wall ducts, free-standing fans in the room for gas distribution

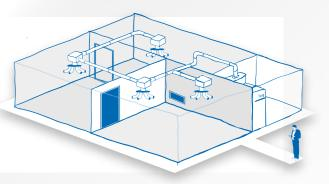


Fig. 4)

ISU Stationary (large-scale facility)

Decontamination of several rooms with automated processes via pipelines to the Compact or Light gassing nozzle

SYSTEM DECONTAMINATION

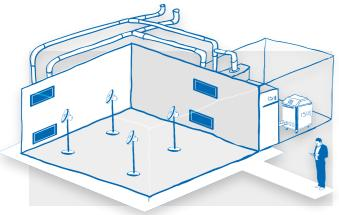


Fig. 5)

ISU Stationary ISU Dispense

Room decontamination via the ventilation system

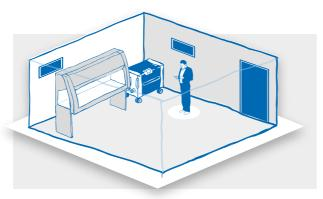


Fig. 6)

Safety Cabinet ISU Mobile

The two systems are connected with the gas supply pipes

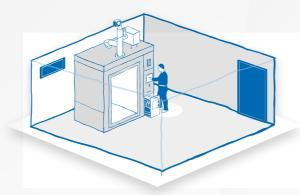


Fig. 7)

H₂O₂ Lock

ISU integrated (installed in the lock)

or ISU Mobile

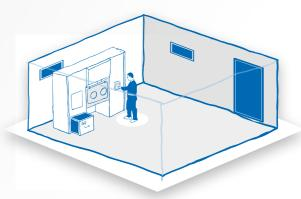


Fig. 8)

Isolator

ISU integrated (installed in the isolator)

or ISU Mobile

ISU Mobile H₂O₂ Gas Generator



ISU 1.0



ADDITIONAL OPTIONS:

- HC sensor, LC sensor
- H₂O₂ Catalyst with H14 filter
- Gassing nozzle attached
- Comfort display module for remote control via WLAN
- Audit trail



The Ortner PLUS

• Powerful evaporation module

26

- Integrated heater module, e.g. for: heating of air ducts, including numerous interfaces for system integration and communication with external system controls
- Suitable for open and closed-loop processes
- Suitable for effective decontamination processes for room volumes up to 500 m³
- Automatically controlled volume flow up to 350 m³/h
- 5 liter H₂O₂ container (ISU 2.0), 1 liter (ISU 1.0)

Smart. It is possible to operate the ISU Mobile with another control unit (e.g. from another workstation or outside the room to be decontaminated). All operating states of the system, all actual values of the sensors, the process lines, all alarms, and the current cycle data are provided via the LAN interface. The operator can select and start a cycle externally via the LAN interface.

Technical data

ISU 1.0

Casing

plastic (ABS)

Power consumption

3.5 kW / 12.5 A

Voltage

230 VAC or 3×400 VAC/50 Hz/N/PE

electronic speed control **Control unit**

Siemens S7 1200

Storable cycles

1–10 (optionally expandable)

high-precision dosing pump +/- 1%

Pump service life

10,000 operating hours

Scale

0 - 1,500 g

Signalization

process signaling (red/green/yellow)

Injection rate

 $1 - 10 \, g/min$

Room temperature

0 − 40°C

Airflow volume

variable up to 100 m³/h

Hose connections

DN 32 Tri-Clamp

Touch panel

TP 700 Comfort (color)

H₂O₂ reservoir

up to 1 liter (technically pure H₂O₂)

Room volumes

applicable up to approx. 50 m³

Internal piping stainless steel

Weight

approx. 130 kg

Swivel casters

swivel casters with directional lock

6 kW / 14 A

230 VAC or 3×400 VAC/50 Hz/N/PE

Control unit

Storable cycles

high-precision dosing pump +/- 1%

10,000 operating hours

process signaling (red/green/yellow)

Room temperature

DN 80 Tri-Clamp

Touch panel

H₂O₂ reservoir

Room volumes

applicable up to approx. 500 m³

Internal piping

stainless steel

ISU 2.0

electronic speed control

Pump service life

Injection rate

0 - 40°C

approx. 200 kg

swivel casters with directional lock

Casing

Voltage

Signalization

variable up to 350 m³/h

Hose connections

TP 700 Comfort (color)

Swivel casters

plastic (ABS)

Power consumption

Siemens S7 1200

1–10 (optionally expandable)

Scale

0 - 6,000 g

 $1 - 10 \, g/min$

Airflow volume

up to 5 liters (technically pure H₂O₂)

Weight



27

The ISU (Interactive Superinduce Unit) is one of the most powerful H₂O₂ gas generators on the market. It is used for decontamination with hydrogen

The ISU communicates interactively (also with external systems) and can network or combine different systems or devices. Due to its high

performance, it is possible to reliably decontaminate

The system can be used as a stand-alone device in

1 | Decontamination of special transport containers

 $2 \mid H_2O_2$ decontamination of safety cabinets

4 | ISU Mobile with nozzle attached

for shipping animals

personnel to danger.

various sizes and designs and has mobile or stationary







Nozzle systems



ADDITIONAL OPTIONS:

(light & compact nozzles)

- Corner nozzle set design
- Ceiling installation kit
- Cover element
- The gas flow exits all nozzles simultaneously and evenly



- Each nozzle element can be controlled individually
- Each individual nozzle outlet can be opened or closed separately by nozzle cycles
- Due to the timing and orientation of the blasting, difficult room geometries can be ideally flowed through



Technical data

Light nozzle

Nozzles: 6 nozzle elements Projection distance: approx. 6 m, round Connection diameter: DN 100 Air output: max. up to 800 m³/h

Compact nozzle

Nozzles: 6 nozzle elements
Throw distance: 2 x 15 m
Connection diameter: DN 100
Air output: 1 x 130 m³/h, max. up to 800 m³/h
Electrics: control of valve terminal
Valve block 2 bar pneumatic cylinder
Material/color: plastic, white

Attached nozzle

Nozzles: 6 nozzle elements Throw distance: 2 x 15 m Air output: 1 x 130 m³/h, max. up to 800 m³/h Material/color: plastic, white

Model (in mm)Nozzle LIGHTNozzle COMPACTDiameter450450Height, straight version> 150> 400Height, angled version250370

Compact nozzle

For safe and verifiable decontamination processes, it is particularly important to distribute the H_2O_2 gas evenly throughout the room and all facilities. Ortner's decontamination nozzles have been designed as a patented system based on state-of-the-art CFD simulation. They are designed as mobile or stationary units and are used for uniform and fast gas distribution. The nozzle has six outlet nozzles, arranged in a circle, to distribute the air enriched with H_2O_2 optimally in the room. An ideal solution even for complex room decontamination.

1 | The shape

Not only does the shape of the nozzle cause induction and turbulence, but so does the positioning and the angular position, which guarantees a high depth effect and prevents condensation.

2 | The current:

Due to the high intake speed and the induction effect, the room air is pushed into a roller movemer With the change in cycle, a reverse flow is created, pushing the gas into niches and exposed places.

3 The effect

With the controllable nozzles, individual diffusers can be put into action sustainedly or only briefly. This allows, for example, long corridors (up to approx. 25 m) to be well gassed with a nozzle system, or the gas flow to be directed through an open door.





29





- Uniform distribution of the gas concentration in the entire room including niches
- Special design causes a high pulse current. This results in a high induction power and depth of the gas flow
- Can be integrated in all common ceiling grids (compact nozzle & light nozzle)
- Positive influence on free rinsing processes and desorption performance

Additional equipment ISU Dispense Distribution and amplifying unit



where an H₂O₂ generator is already present, but the power of the generator is not sufficient for room decontamination on a larger scale. It is a distribution and amplifier unit and can be

ISU Dispense is designed for all applications

used for all commercially available generator types. It communicates interactively. Due to the variably adjustable volume flows of up to 400 m³/h and to the process variety, decontaminations can be realized via nozzle systems and over long distances, as well as via ventilation systems. The system has been specially developed for the decontamination of large room

It is designed as a modular system and can be equipped with a wide variety of components and thus ideally adapted to the respective operator requirements. The integrated formulation management makes it easy to access and manage developed cycles.

ADDITIONAL OPTIONS:

- HC sensor
- H14 sensor
- H₂O₂ catalyst
- Powder-coated housing
- Automatic room and chamber clearance measurement for release for use

The Ortner PLUS

- Suitable for control of pulsed nozzle systems
- Volume flow variable up to 400 m³/h
- Comprehensive interfaces for system integration
- Combinable with all commercially

Technical data

ISU Dispense

Casing

stainless steel 1.4301

Power consumption

4.8 kW without external generator

Voltage

230 VAC or 3 x 400 VAC/50 Hz/N/PE

Current

12 A without external generator

Fan

electronic speed control

Control unit

Siemens S7 1200

Storable cycles

1–10 (optionally expandable)

Signalization

signal light (red/green/yellow)

Room temperature

0 − 40°C

Airflow volume

variable up to 400 m³/h

Hose connections

DN 80 Tri-Clamp

Hose connection for external generator

Kamlok 1 1/2"

Touch panel

KTP 700

Max. room size

applicable up to approx. 500 m³ (depending on external generator power)

Internal piping

stainless steel

Swivel casters

swivel casters with directional lock

LC sensor

OEL value monitoring

- 1 | With the aid of the amplifier unit, even large areas
- easy to access and manage developed cycles.
- 3 | Due to the variably adjustable volume flows of up to 400 m³/h and to the process variety, decontamination can also be done via
- 4 | Designed as a modular system, the ISU Dispense can be equipped with a wide variety of components and thus ideally adapted to the respective operator requirements.

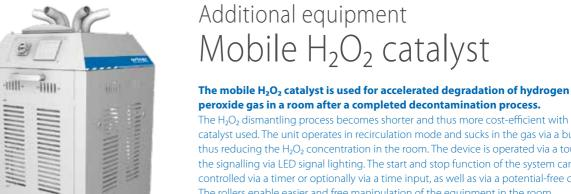








- Integrated heater module, e.g. for heating air ducts
- Safe decontamination processes through condensate avoidance
- and communication with external system controls
- available generator types



The H₂O₂ dismantling process becomes shorter and thus more cost-efficient with the H₂O₂ catalyst used. The unit operates in recirculation mode and sucks in the gas via a built-in catalyst, thus reducing the H₂O₂ concentration in the room. The device is operated via a touch panel and the signalling via LED signal lighting. The start and stop function of the system can be easily controlled via a timer or optionally via a time input, as well as via a potential-free contact. The rollers enable easier and free manipulation of the equipment in the room.

ADDITIONAL OPTIONS:

- Circulation mode via bypass
- WLAN interface to external



Our latest development ISU Stationary

Safety through innovation.

THE ISU STATIONARY HAS BEEN SPECIALLY DESIGNED FOR APPLICATIONS WHERE POWERFUL AND COMPLEX **DECONTAMINATION PROCESSES ARE REQUIRED.**

Automation

The system is monitored/controlled via a higher-level process control system.

Automated process execution, visualization, registration and monitoring of the measured process values, calibration, as well as user management and data transmission complete the range of functions.

Visualization

The system is operated via touch panels.

The main panel is located directly on the ISU station. The second panel is located outside the room where the system is located. The H₂O₂ decontamination process is started from this panel.

Logging

All parameters are set during cycle development and cycle validation by Ortner. The decontamination is fully automatic and is logged by the system.

After a H₂O₂ decontamination process has been completed, a decontamination protocol is printed. It can be output directly to a printer or saved as a PDF file. The decontamination protocol contains all cycle-relevant data as well as a printout of the fault message list if faults have occurred.

Gas distribution

The ISU system can be connected via a pipe system to a varying number of decontamination nozzles and decontamination outlets.

To monitor the H₂O₂ decontamination process, selected parameters are monitored or checked using sensors.

Service mode

The service mode is used for maintenance and calibration of the sensors and can be activated from the touch panel.

Special Features:

The dimension of the system makes it possible to decontaminate an enormous volume of space simultaneously:

- ROOM VOLUME: ≥ 800 M³
- H₂O₂ RESERVOIR: 65 L (15 L TO 100 L POSSIBLE)
- VAPORIZER: UP TO 18G H₂O₂/MIN



Individual Solutions

Special conditions often require special solutions.
The constant new challenges in the field of decontamination are the best stimuli for the continuous further development of processes and application technology.

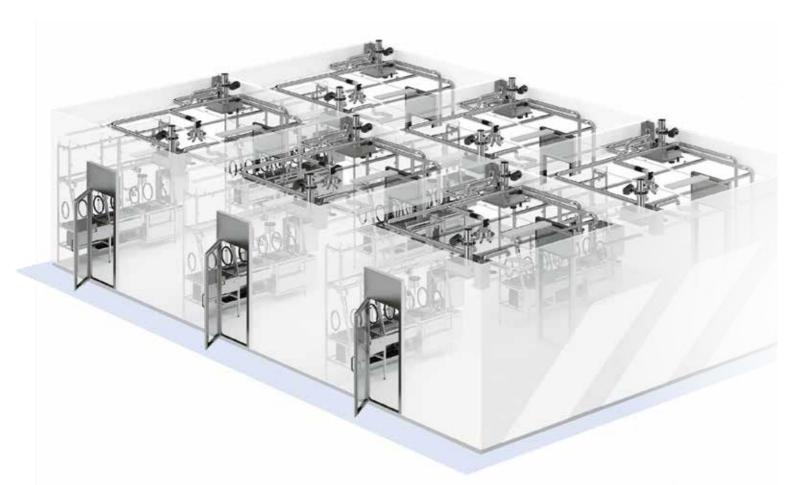
Challenging tasks, coupled with the innovative drive of our employees and the support of universities and research centers, mean that our equipment, processes, and technologies are constantly being further developed. The result is modern, customer-oriented decontamination solutions that are seamlessly integrated into the customer's existing production processes and that make workflows much more effective and safer.

FULLY AUTOMATIC DECONTAMINATION OF ROOM GROUPS

Complex technology, not the status quo

Development and integration of a fully automated decontamination system to decontaminate several rooms in parallel or serially. The H_2O_2 generator system is positioned outside the clean rooms and supplies the individual rooms centrally, according to developed and validatable cycles. Effective processes can be developed regardless of room size, room geometry, or installed equipment. Such complex tasks require not only technically superior decontamination systems, but also a high level of process engineering, understanding of microbiology, and a lot of intuition. CFD-supported simulations also offer more security in conceptual design and planning.

In addition to stationary H_2O_2 evaporation generators with special measurement and monitoring technology, gas injection and application technology are the greatest challenges. Via heated gas pipes, the H_2O_2 gas mixture is transported over long distances without condensation to the feeding points. Gas injection via installed standard ventilation systems is fundamentally possible, but requires powerful amplification systems such as ISU Dispense. As a rule, however, this insertion is problematic, as it can lead to very long cycles and surface damage, and it should therefore be avoided as much as possible. The "six jet nozzles", which can be used to fulfill almost all requirements, have proven to be the ideal insertion technique. The entire system is controlled centrally, and every system and room condition as well as the valve positions are monitored. This ensures that data is available to the user in real time.









A fully automated decontamination system, which is positioned outside the clean rooms, centrally supplies the individual rooms.



A calculation program, with which room decontamination can be simulated even under difficult conditions, was developed in cooperation with the Graz University of Technology.

Individual Solutions

GENERATOR-INTERCONNECTED OPERATION

A network of systems for a concept

In an ISU network operation, several ISU gas generators can be used in parallel and controlled by an ISU master system. An ISU generator takes over the "master function" and controls all other ISU stations that function as "slaves". All ISU generators used in interconnected operation communicate intelligently with each other: The generators connected to the master system via

The generators connected to the master system via ProfiNet perform the same, or their own functions, in parallel, e.g. decontamination process monitoring or nozzle control.



The interconnected operation can be extended almost indefinitely. Room sizes of over 1,000 m³ can also be decontaminated in a reasonable time.

EASY TO USE

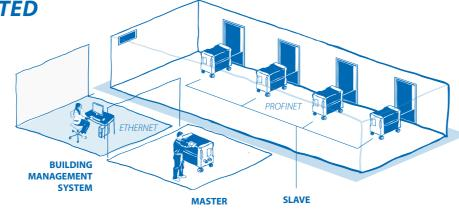
In an ISU interconnected operation, one of the generators is defined as the "master". The user controls only the master module. The information from the other generators in the network ("slaves") is passed on to the user via the master generator.

INCREASED SAFETY

While the decontamination process is still in progress, the surrounding rooms of the room being decontaminated can also be monitored. Three LC sensors can be managed per ISU generator, which can be installed in adjacent rooms. Thus, unwanted leakage of H_2O_2 or an unwanted concentration in these rooms can be detected and reported immediately.

FLEXIBILITY

The definition of the "master" generator can be freely selected. Each of the generators in the network can act both as master and slave. The master module can be controlled remotely via its own tablet or via the customer's network.





H₂O₂ DECONTAMINATION OF COLD SURFACES

Challenges of the procedure and the conceptual design

As a rule, it is assumed that gaseous H_2O_2 decontaminations take place under normal room conditions (20 °C) and at a humidity of approx. 40 to 50 % rH. There are special cases where components and rooms with low temperatures <10 °C have to be decontaminated. In this case, condensate precipitation is usually unavoidable. To decontaminate rooms in this condition means that the materials and equipment must be resistant to concentration of H_2O_2 and the

influence of humidity must be carefully checked. In addition, longer cycle times must be expected. Special techniques, such as highly turbulent flushing using sorption-dehumidified supply air, or an effective catalyst improve the process and help prevent damage. In locks, these processes can be made faster, safer, and more effective. In both cases it is necessary to bring the $\rm H_2O_2$ concentration to a maximum and to dry up the condensate as quickly as possible.



Condensation on the bottles during transport from the cool room to the air lock



Drying phase of the condensate before H₂O₂ decontamination



 H_2O_2 decontamination lock in the exit area

LOW-CONCENTRATION DECONTAMINATION PROCESSES

Less is sometimes more

In the first years since the H_2O_2 application for decontamination in clean rooms, it was common practice to develop decontamination cycles with very high concentrations—and this opinion is still prevalent today. Concentrations > 800 ppm, sometimes up to 1,000 ppm, were, and are, not uncommon. It is a misconception to assume that concentration is the only decisive factor for effective and short cycle times. Material damage or increased absorption are

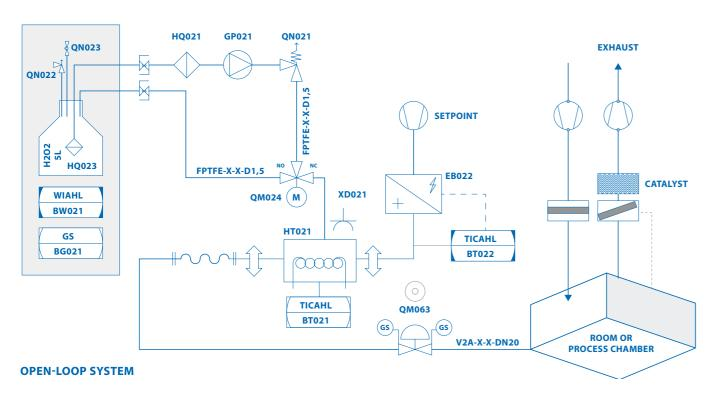
often the negative effects. Especially due to the scientific studies (primarily Graz University of Technology, RCPE Research Center Pharmaceutical Engineering, CTR Carinthian Tech Research, etc.) and the innovative ability of individual experts and users have proven that LOG6 decontaminations of lower concentrations, e.g. 180 to 250 ppm, can be achieved at any time. Experienced cycle developers and decontamination experts can develop material-friendly processes with the right equipment.

General knowledge

Whether a room decontamination is carried out in an "open-loop" or "closed-loop" procedure is a question of safety. Each case must be investigated individually.

OPEN-LOOP

An open-loop system is a process state in which all supply air connections are tightly sealed and the exhaust air or exhaust air connections remain open. The pressure p in the room either adjusts to the system pressure of the exhaust air system, or a neutral pressure according to the environment is created.







ADVANTAGE

Open-loop systems can also be used in rooms or chambers that are not very dense. The environment is not jeopardized or affected. For this reason, the majority of all $\rm H_2O_2$ decontamination processes are carried out using the open-loop method.

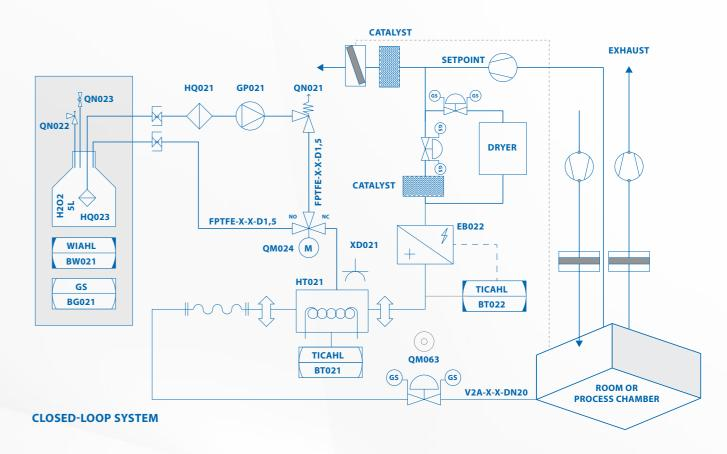
DISADVANTAGE

In rooms or chambers that are supplied via a circulating air or mixing system, open-loop processes cannot be used or can be used only to a limited extent.

Regardless of the location of the H_2O_2 generator, the generator injects the gas quantity into the partially open system (supply air or exhaust air open) and sucks the same quantity back in as recirculation gas. The room pressure does not change because of the mass increase of the evaporated liquid. The supply air butterfly valve opens after the cycle is completed.

CLOSED-LOOP

A closed-loop is a process state in which all supply air and exhaust air connections in the room or chamber are tightly closed. The pressure in the room adjusts itself to an uncontrolled pressure, depending on the environment.







ADVANTAGE

Closed-loop processes can be used with room systems or chambers that do not have an exhaust air system. The prerequisite is that the H₂O₂ dismantling takes place in the generator. Closed-loop processes are also used for very critical investment structures or where risk potential is extreme.

DISADVANTAGE

Due to the increase in pressure, H_2O_2 can escape into the environment. In rooms or systems with e.g. process exhaust air, machine extraction or other connections, all systems must be sealed tightly.

Irrespective of the location of the H₂O₂ generator, the generator blows the gas volume into the closed system (supply or exhaust air open) and extracts the same volume again as the circulating gas volume. The room pressure changes slightly due to the increase in mass of the evaporated liquid quantity. At the end of the cycle, the supply and exhaust air dampers are reopened.

CH₂O decontamination

A NECESSARY PROCEDURE FOR CERTAIN APPLICATIONS

In comparison to hydrogen peroxide decontamination, decontamination with formaldehyde is more dangerous and complex, and the associated safety and regulatory processes are more complicated. In some areas, however, it is absolutely necessary and prescribed by the authorities.

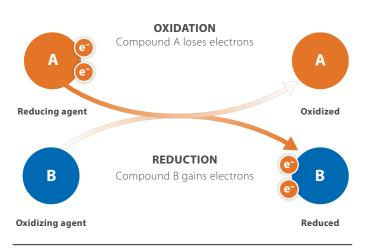
For many special applications, such as foot-and-mouth disease, or the occurrence of certain viruses for which there is still no documented proof of effectiveness of the H_2O_2 technology, this is still the only practical procedure:

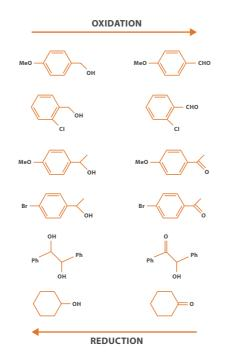
- LABORATORY ANIMAL HUSBANDRY
- HIGHER SAFETY AREAS
- (biosafety level laboratory)
 QUARANTINE AREAS
- NICHE AREAS

(e.g. hatcheries or equivalent livestock holdings)

Working principle:

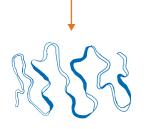
The biocidal effect results from the high reduction capacity of formaldehyde and leads to the denaturation of envelope proteins of the microorganism.







Active (functioning) protein



Denatured Protein

Pros & Cons of formaldehyde decontamination:

ADVANTAGES

- good germ reduction (sterility) - active against bacteria, viruses, fungi - RKI-accepted procedure



DISADVANTAGES

- toxic process

requirements

very long cycle timesextensive and strict legal

STATE-OF-THE-ART CH₂O DECONTAMINATION

Genny – formaldehyde gas generator



The Genny systems are the first decontamination generators on the market that enable safe and monitored room decontamination with formaldehyde from outside via suitable ventilation systems.

The generator communicates interactively (as well as with external systems). Due to the variably adjustable volume flows of up to 350 m³/h and the process variety, decontaminations can be realized via nozzle and ventilation systems and over long distances.

Neutralization can take place using ammonia or via residue-free chemisorption. Larger quantities of formalin can be vaporized via external reservoir expansion.

Genny 1.0Formaldehyde Gas Generator

Degradation of formaldehyde after decontamination:

Formaldehyde is a hazardous substance that must be disposed of accordingly.

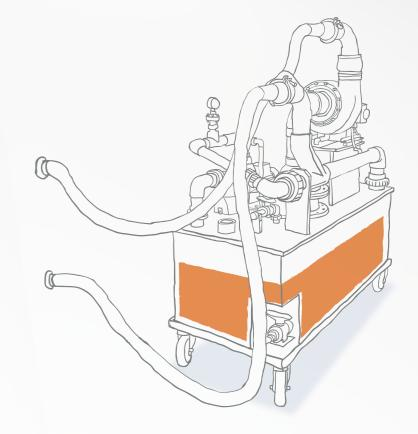
As a result of the latest developments in the field of formaldehyde degradation, it is now possible to neutralize formaldehyde without ammonia. This completely eliminates the need for time-consuming cleaning, and the process is also more environmentally friendly and more person-friendly.

via chemisorption system

After decontamination, the gas is neutralized by a chemisorption system.

$\bullet\ via\ scrubber\ system$

One of the latest innovations in formaldehyde technology was developed by Ortner. The gas is scrubbed out via an air scrubber system. This eliminates the need for annoying cleaning and makes handling much easier.



Scrubber system

HARDWARE

What are the differences (advantages/ disadvantages) between cold and hot atomization? In cold atomization, the active ingredient is finely atomized using ultrasonic atomizers. The room air absorbs the microdroplets, which raises the air humidity. In the case of longer operating times and in the absence of room air distribution systems, saturation occurs in the vicinity of the atomizer unit, and marginal droplet precipitation may occur. To avoid this and/or to achieve a good room admission, it is advisable to distribute the gas flow, e.g. by means of stationary fans. Droplets on surfaces can lead to massive damage or to long cycle times.

In hot gas atomization, H_2O_2 is dripped onto a heating plate in a generator. The H_2O_2 changes immediately into a gas (water vapor state). The H_2O_2 water vapor and gas mixture is blown out of the generator via a fan and brought into the room. Due to the thermal effect of the hot gas, uncontrolled flows, and thus also damage, can occur in rooms. A room partitioning is also recommended here.

Core statement: both procedures have their advantages and disadvantages, and thus their justification. It always depends on the respective application and technology.

How many people are required to operate an ISU?

The ISU is designed and built to be very easy to use: one person is enough.

Where must the ISU be positioned during the decontamination process?

The generator can be installed indoors or outdoors. The ideal location depends on the specific application. The diagram on page 24–25 provides an overview.

Up to what room volumes can an ISU be used in?

The maximum room volume depends on the geometry and load of the room to be decontaminated - e.g. whether the room is empty or filled with machines. The bandwidth therefore reaches up to approx. 500 m³.

SOFTWARE

Which protocols are generated and can they be printed?

At the end of each completed decontamination cycle, the ISU generates a decontamination protocol in the form of a PDF file. The file is stored in a defined location. These can be printed or sent as required, for example. The decontamination protocol serves as proof for the successful execution of the decontamination process and contains all relevant cycle data. Audit trail files can also be generated. These document every change to the parameters of the system.

Can several ISUs be interconnected?

The interconnection of several ISUs is possible. This is a "interconnected operation". Two or even ten ISUs, for example, can be interconnected. Such an integrated operation makes sense if larger areas have to be decontaminated at the same time in a decontamination process. How it works: One ISU acts as master, the others as slaves. The operator must communicate only with the master ISU. The advantage: The minimal effort required for control helps to save costs. More information—see page 36.

DECONTAMINATION PROCESS

(FUMIGATION PROCESS)

What are the differences as opposed to formaldehyde decontamination?

Disinfection by hydrogen peroxide is predominantly preferred in the industry: H_2O_2 has an advantage with its ease of use, safety, effectiveness, environmental friendliness, and good material compatibility. Disinfection with formaldehyde is more dangerous because it is toxic and more complex, but in some areas, it is absolutely necessary and required by regulation (e.g. foot-and-mouth disease)

Provided that the safety regulations and application guidelines are correctly observed, decontamination with H_2O_2 is not dangerous. However, limit values must not be exceeded, as very precise values apply when handling liquid H_2O_2 security measures.

Is decontamination with H_2O_2 dangerous?

The duration of the development of a decontamination cycle influences the operator's specifications with regard to the maximum permissible decontamination duration, the room condition, the maximum permissible concentration, the materials in the room, the equipment and fittings, and much more.

How long does cycle development take?

Quite simply: as soon as something is changed in the area to be decontaminated. For example, if something is taken out of the room or placed in it, the room is enlarged or partitioned, or if the load is changed in the H_2O_2 lock. Because every change has an effect on the cycle.

When must a new cycle be developed?

A multitude of factors are decisive here. The most important are the size of the room, the ventilation options, and the room volume. The time ranges from approx. 20 minutes for a smaller lock to several hours for a large room.

How long does the decontamination process

Normally, standard decontamination processes take place in rooms with normal temperatures of approx. 18 °C to 25 °C. From a purely physical point of view, however, there are hardly any limits to the process: decontamination can also take place in colder and warmer rooms. The decontamination processes must then be adapted to the respective temperature, and factors such as the formation of condensate must also be taken into account, especially at low temperatures.

At what room temperature is decontamination possible?

Component manufacturers occasionally announce an H_2O_2 resistance in their data sheets. General material compatibility lists show whether and to what extent materials are H_2O_2 -resistant. Different research institutes provide such lists. Ortner also carries out ongoing material tests on behalf of manufacturers and therefore also has such a resistance list.

Is there a list of material compatibilities?

Chemical indicators are used for cycle development and rapid detection. Biological indicators serve as evidence that decontamination was successful. The use of test indicators is required by law. Such indicators are offered by various companies, including Mesa Labs. This is a 5 mm stainless steel shell on which – depending on the LOG level to be achieved – a different number of spores is applied. At one LOG6 level, about one million spores are applied. The particularly resistant spore Geobacillus stearothermophilus serves as a test indicator for H_2O_2 decontaminations.

Which indicators are used and where can I get them?

The consumption depends on the size of the room and can range from about ten grams for a quick lock to five liters for a large room.

How much H₂O₂ is consumed during decontamination?

So far, successful inactivation of the foot-and-mouth disease virus (FMD virus) has not been scientifically proven. For this reason, decontamination with formaldehyde is still mandatory.

Is it true that FMD viruses can also be inactivated with H₂O₂?

SERVICE/MAINTENANCE

The ISU device should be serviced and calibrated once a year and the $\rm H_2O_2$ sensors recalibrated every six months. Maintenance also depends on the duration of use. In general, the maintenance of the ISU is relatively simple and not very time-consuming.

How often must the ISU be serviced?

MISCELLANEOUS

The profitability of acquiring an ISU depends on the frequency and urgency of its use. If decontamination is required only once or rarely, and if this can be planned in advance, or if shorter waiting times are not relevant, contract decontamination services are recommended. If, on the other hand, the ISU is needed more often or at very short notice, a break-even calculation should be drawn up and the purchase calculated.

When does the purchase of an ISU pay off and what alternatives are there?



ORTNER DECON TEAM LINE

+43 (0) 4242 311 660-0

Contact our sales representative



www.animalab.eu I info@animalab.eu



Ortner Reinraumtechnik GmbH Uferweg 7 • 9500 Villach • Austria Phone: +43 (0) 4242 311 660-0 reinraum@ortner-group.at